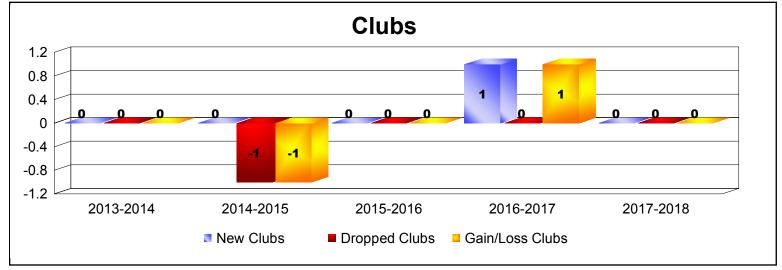
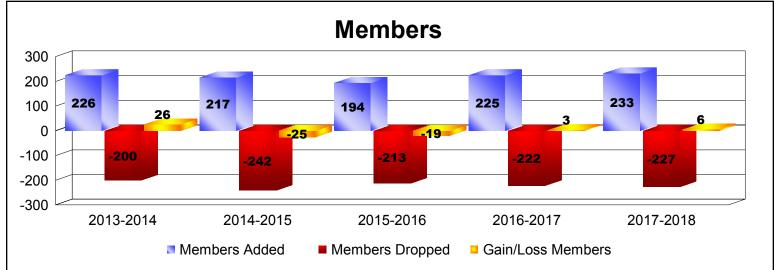
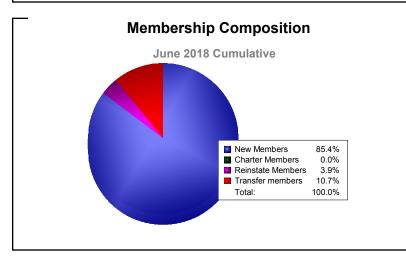
District N 2

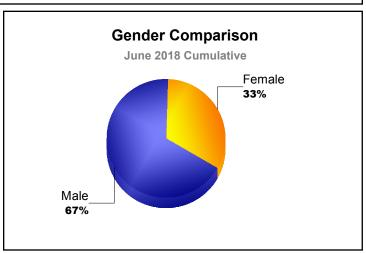
As of June 2018 Cumulative

Year	New Clubs	Dropped Clubs	Gain/ Loss Clubs	New Members	Charter Members	Reinstate Members	Transfer Members	Total Member Added	Total Members Dropped	Gain/ Loss Members
2013-2014	0	0	0	206	3	5	12	226	-200	26
2014-2015	0	-1	-1	184	1	15	17	217	-242	-25
2015-2016	0	0	0	174	0	11	9	194	-213	-19
2016-2017	1	0	1	164	22	14	25	225	-222	3
2017-2018	0	0	0	199	0	9	25	233	-227	6
Average	0	0	0	185	5	11	18	219	-221	-2









MBR0065 Page 1 of 1 8/27/2018 9:24:22AM